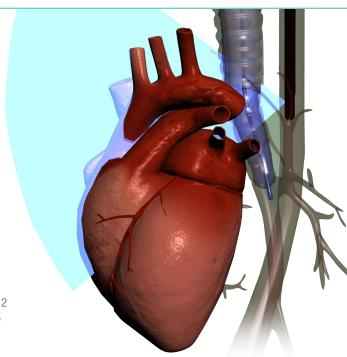


Helping to resolve the TEE 'blindspot'

- View in real-time
- Valid method¹
- Improves patient outcomes²



A-View® Device Indications

- Detection of Atherosclerosis
- Diagnosis of Aortic Diseases
- Monitoring Vascular and Cannula Flow

A-View® Device Contraindications

May not be used in case of severe respiratory failure, tracheomalacia or contraindications for the use of TEE (e.g. systemic tissue disease affecting the esophagus and/or trachea tissue to a degree not compatible with any aspect of TEE).



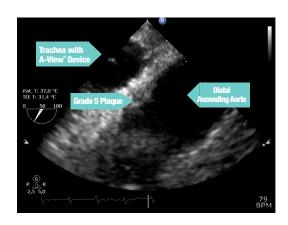
^{1.} Jansen Klomp et al. Eur Heart J Cardiovasc Imaging 2014;15(6):623-630

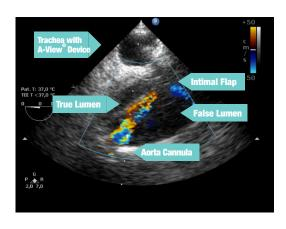
² Jansen Klomp et al. Poster Presentation Society CardioThoracic Anesthesia, San Diego, April 2016



ENDOTRACHEAL BALLOON CATHETER

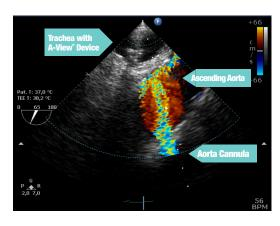
Diagnosis of Atherosclerosis





Diagnosis of Aortic Diseases

Monitoring Vascular and Cannula Flow



A-View is a registered trademark of Stroke2Prevent BV. The DeRoyal logo and Improving Care. Improving Business. are registered trademarks of DeRoyal Industries, Inc.

